Environmental Disclosure Information – Quarterly Comparisons

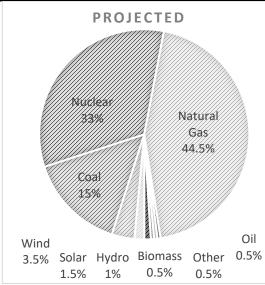
Clearview Electric, Inc. d/b/a Clearview Energy

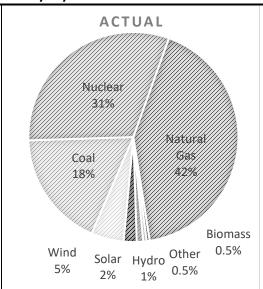
Projected Data for the 2025 Calendar Year

Actual Data for the Period 01/01/25 to 3/31/25 Generation

Resource Mix A comparison between the sources of generation projected to be used to generate this product and the actual resources used

during this period.



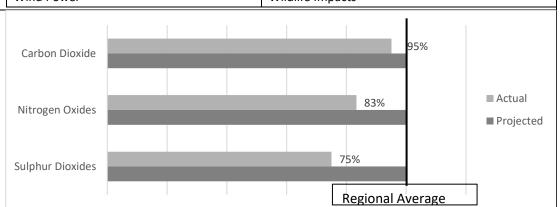


Characteristics— A description of the characteristics associated with each possible generation resource.

Environmental

| Biomass Power | Air Emissions and Solid Waste |
|-----------------------------|-------------------------------|
| Coal Power | Air Emissions and Solid Waste |
| Hydro Power | Wildlife Impacts |
| Natural Gas Power | Air Emissions and Solid Waste |
| Nuclear Power | Radioactive Waste |
| Oil Power | Air Emissions and Solid Waste |
| Other Sources | Unknown Impacts |
| Solar Power | No Significant Impacts |
| Unknown Purchased Resources | Unknown Impacts |
| Wind Power | Wildlife Impacts |

Air Emissions –
Product-specific
projected and
actual air
emissions for this
period compared
to the regional
average air
emissions.



Radioactive Waste – Radioactive waste associated with the product.

| Туре: | Quantity: | |
|------------------------------|-----------|----------------|
| High-Level Radioactive Waste | Unknown | Lbs./1,000 kWh |
| Low-Level Radioactive Waste | Unknown | Ft³/1,000 kWh |

With in-depth analysis, the environmental characteristics of any form of electric generation will reveal benefits as well as costs. For further information, contact Clearview Energy at customerservice@clearviewenergy.com or 1-800-746-4702